## Boys, girls & families

L1: Diccerences & Similarities

L 2: Male & Female Animals L4: Growing

L5: Caring

L6: Types of Family

L3: Male & Female Children

PSHE Relationships & Health Education

## Boys, girls & families

### Lesson One

#### Differences & Similarities

Respect the differences and similarities between people.

#### DISCUSS

In what ways do people care for each other?

#### ACTIVITY

Children work in pairs (one boy, one girl). Find one similarity and one diggerence that you have with each other.

## PSHE Relationships & Health Education

#### DISCUSS

This is Tob. It is grom another planet where there are no boys and girls. Please can you help it to understand how you know someone is a boy or a girl?





#### DISCUSS

Now explain to Tob the sorts of things that boys do and the sorts of things that girls do that are the same and different.

Which of these are facts? Which of these are opinions?



### Relationships & Health Education

"Some	people say that boys	s but !	I am a boy
and I	. п		

"Some people say that girls \_\_\_\_\_ but I am a girl and I \_\_\_\_\_."

## Boys, girls & families

### Lesson Two

Male & Female Animals

Understand the biological diggerences between male and gemale animals and their role in the lige cycle.

### PSHE

Relationships	&	Health	Education	
		ACTIVITY		

Match the animals with their young on the worksheet.

Discuss whether the parent animals are mummy or daddy animals and ask which are male or jemale?

Are they male or gemale? Who gives birth to the young? How do animals geed their babies?



Printout

Would anyone like to talk about their pets?

What are the differences between males and gemales?

For all animals to make a baby/young there needs to be a male and a gemale.

Finish the sentences in pairs:

"A similarity between humans and animals is..."

and

"A difference between humans and animals is...".

## PSHE

### Relationships & Health Education DISCUSS

Look at the farmyard animals and their body parts. Are they male or female and how do you know? Try to use words like:

penis, privates, teats, udders, horns



#### Printout

## Boys, girls & camilies

### Lesson Three

Male & Female Children

Describe the biological differences between male and female children.

## PSHE

Relationships & Health Education CLASS ACTIVITY

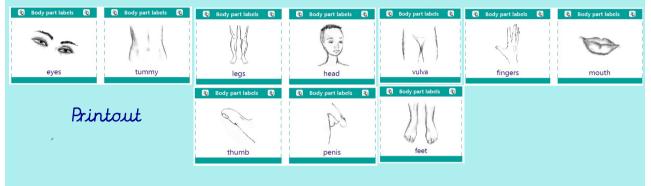
Today we are going to learn about the human body parts that males and gemales have; we are going to start with all the body parts we already know.

Draw a large outline of a body and label all the parts they can as a class.

### PSHE Relationships & Health Education ACTIVITY

There are some important differences between male and female bodies and we are going to learn the correct words for these today.

Using two hula hoops as a Venn diagram, ask the children to sort the body parts cards into male, gemale or both.



## PSHE Relationships & Health Education

https://youtu.be/vI86yCvUrAE

Watch to Im23s





ALWAYS REMEMBER

https://www.childline.org.uk/

## childline

ONLINE, ON THE PHONE, ANYTIME

# Call 0800 1111

Relationships & Health Education

# Boys, girls & çamilies

### Lesson Four

### Growing

Discuss about growing from young to old and that they are growing and changing.

## PSHE

Relationships & Health Education ACTIVITY

But the different stages of the human life cycle in order.

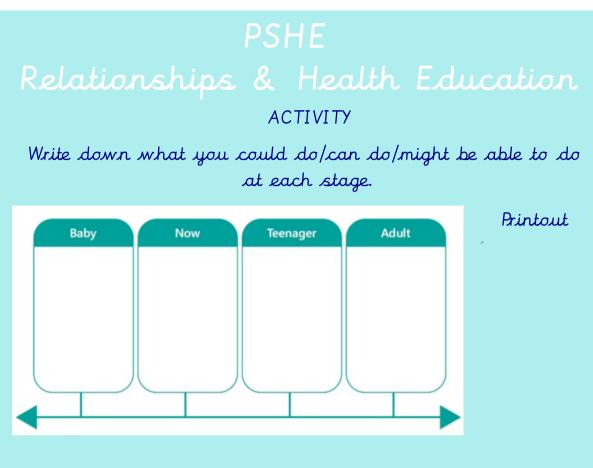
(Print pages 181-191 of the scheme)

READ

Read Once there were giants, by Martin Waddel. https://www.youtube.com/watch?v=STwCgjVajys



Discuss each stage as the story is shared, thinking about what it is like and what the main character could do at that stage.



### PSHE Relationships & Health Education ACTIVITY

Think about some good things about growing and changing by completing the sentence starter:

Growing and changing is good because \_\_\_\_\_.

# Boys, girls & families

### Lesson Five

### Caring

Understand that everybody needs to be cared for and the ways in which they care for others.

## PSHE

## Relationships & Health Education

#### DISCUSS

Everyone needs to be cared for at different stages of the human life cycle. Look at the pictures and think about the type of care that someone might need at each stage and who might care for them?



## Relationships & Health Education

ACTIVITY


Look at the range of objects in the classroom relating to caring for someone else:

bottle, nappies, plaster, toy bricks, hairbrush, skipping-rope, postcard, valentine, glowers, cooking utensils, phone, walking stick, stethoscope, hearing aid

> Who might use the object? Why is it needed? How is it used?

### PSHE Relationships & Health Education READING

https://www.youtube.com/watch?v=Tlc2ZUUmncI



# PSHE Relationships & Health Education Boys, girls & camilies

### Lesson Six

Types of Family

Recognise different types of family and talk about how their home-life is special.

## PSHE

### Relationships & Health Education

BRAINSTORM

Everyone needs to be cared for.

Brainstorm words that relate to samilies by drawing a person on the board and writing all the vocabulary around them.

Examples underneath.

# Relationships & Health Education

Families are diggerent. In some families people choose to get married (committed to each other through law).

Some families have two parents, some have one parent. Some have two mums, some have two dads.

Some children live with other members of their family, like a grandparent, aunt or uncle.

Some live joster carers or step parents.

There are many different types of families.

### PSHE Relationships & Health Education READING

https://www.youtube.com/watch?v=iP3E69QgMIs




What was special about the little girl's family in the story? Who was in her family? How did her family care for each other? How do we care for our families? How do our

families care for us?

#### ACTIVITY

Create a picture of your own family and write about them.



Printout